**VEIL** 

#### **Features**

- · Vitreous china
- · Elongated bowl
- · Non-Back-to-Wall
- · Includes polished chrome trip lever
- Wash down fushing system
- Dual fush 2.6/4 liter per fush
- 305 mm rough-in for S-trap
- 680 x 380 x 752 mm

## **Codes/Standards Applicable**

Specified model meets or exceeds the following:

• SS 574

# TWO-PIECE TOILET K-31193K-HC



### **Technical Information**

Fixture:	ture:	
Configuration	two-piece, round-front	
Water per flush	2.6/4 liter	
Passageway	51 mm	
Water area	127 x 102 mm	
Water depth from rim	225 mm	
Seat post hole centers	140 mm	

Included Components:	
Tank	K-31189K
Bowl	K-23643K
Tank cove	1369030
S-trap connector	1084337-A

#### **Installation Notes**

Install this product according to the installation guide.

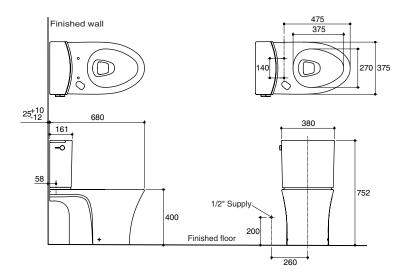
Model	Description	Color/Finished
K-31193K-HC	Veil two-piece toilet, S-trap	0: White

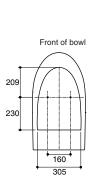
Required Accessories		Color/Finished
1065832	Water supply hose, stainless	CP: Polished Chrome
1265885-SP	Shut off valve	CP: Polished Chrome

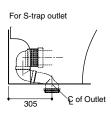
Dimensions are approximate.

**Specified Model** 

Unit: mm







Note: The recommended dimension for installation can be adjusted according to user preferences and layout Kohler Co. reserves the right to make changes in product characteristics, packaging, or availability at anytime without notice

#### **Product Diagram**